RYANAIR GROUP

SHAREHOLDER FORUM April 2023

MANAIR



- ✤ Louise Phelan (SID)
- ✤ Róisín Brennan (Remco Chair / NED for WF engagement)
- ✤ Neil Sorahan (Group CFO)
- → Juliusz Komorek (Group CLO & Co. Secretary)
- ✤ Thomas Fowler (Dir. of Sustainability)
- → Darrell Hughes (Chief People Officer)
- → Carol Sharkey (CRO)
- → Tracy Kennedy (Dir. of Cust. Serv.)
- → Tracey McCann (Ryanair DAC CFO)
- → Peter Larkin (Head of IR)







ኛ Europe's Lowest Cost Airline Group – Neil Sorahan

- ➔ Lowest fare/lowest cost EU airline group
- → No. 1, Traffic: 168.6m (+13% pre Cov.)
- ➔ No. 1, Cust. service & reliability
- ✤ No. 1 EU ESG airline Sustainalytics
- → Strong (BBB) bal. sheet (S&P & Fitch)
- → Fin. strength + lowest cost = L.T. winner





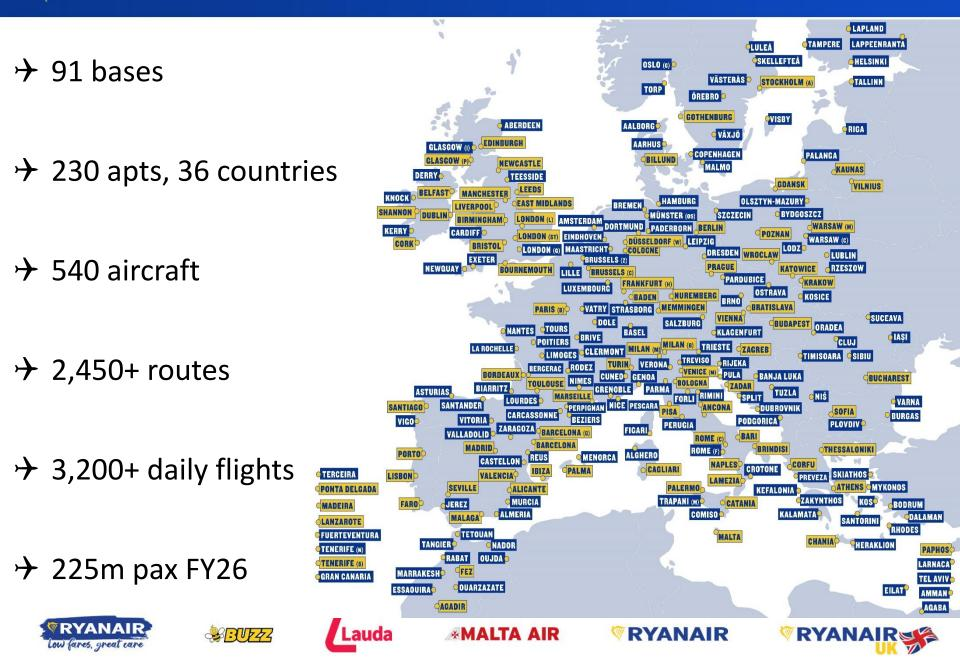








ኛ Europe's No. 1 Coverage & Choice



ኛ Business Update & Current Issues

- → FY23 Traffic: 168.6m (148.9m pre C-19)
- ✤ Cost gap widening & strong bal. sheet
- ✤ Strong market share gains across Europe
- → Sig. S.23 ATC disrupt. large invest. in crew / resilience
- → Fleet of 210 new B737-8200 "Gamechangers" (-16% fuel / -40% noise)
- ✤ On track to grow traffic to 225m by FY26
- \rightarrow Fin. strength + lowest cost = L.T. winner









ኛ Strong Mkt Share Gains

	<u>No. 1</u>		<u>No. 2</u>	<u>No. 3</u>	Share gain [*]
Italy	RYANAIR	(40%)	easyJet	ITA	+14pts
Hungary	RYANAIR	(32%)	Wizz	Lufthansa	+13pts
Austria	AUA		RYANAIR (19%)	Wizz	+11pts
Poland	RYANAIR	(38%)	Wizz	LOT	+11pts
Ireland	RYANAIR	(58%)	Aer Lingus	BA	+9pts
UK	RYANAIR	(24%)	easyJet	BA	+3pts
Spain	RYANAIR	(23%)	Vueling	Iberia	+2pts

Source: Ryanair market analysis; *Apr. – Dec. 2022 vs Apr. – Dec. 2019





***MALTA AIR**

Lauda



🖤 EU's most reliable airline



Ryanair has cancelled fewer flights than any major carrier

Flights cancelled as percentage of total flights scheduled, selected airlines with more than 100,000 scheduled flights in 2022 $\,$

China Eastern -	
Air Canada -	5.3%
Qantas -	5.1%
Air China –	5.1%
KLM -	5%
JetBlue	4.3%
American	3.6%
British Airways –	3.5%
United Airlines -	3%
EasyJet UK –	
Lufthansa –	
Air France	
Ryanair	



THE BEST (AND WORST) AIRLINES?

🗖 Best 📕 Worst	Cancelled departures from UK	Total flights	% of scheduled flights cancelled	Probability
KLM	87	1,709	5.09	1 in 20
Flybe	26	644	4.04	1 in 25
easyJet	636	16,425	3.87	1 in 26
SAS	22	650	3.38	1 in 30
Loganair	122	4,464	2.73	1 in 37
Lufthansa	27	1,177	2.29	1 in 44
Wizz Air	58	2,685	2.16	1 in 46
United	12	657	1.83	1 in 55
Aurigny	13	1,129	1.15	1 in 87
British Airways	142	13,010	1.09	1 in 92
Virgin Atlantic	10	923	1.08	1 in 93
Aer Lingus	17	2,147	0.79	1 in 126
Tui	26	3,634	0.72	1 in 140
American	4	629	0.64	1 in 157
Vueling	5	899	0.56	1 in 180
Norwegian	3	605	0.50	1 in 202
Brussels Airlines	2	619	0.32	1 in 309
Turkish Airlines	1	608	0.16	1 in 608
Jet2	5	5,186	0.10	1 in 1037
Ryanair	3	13,099	0.02	1 in 4366

***MALTA AIR**

THE SUNDAY TIMES

How Ryanair became this summer's must-fly airline

Subscribe

Canny business decisions and a generous dose of luck mean the no-frills carrier is the least likely to cancel your flights



- → EU's most reliable airline key driver of CSAT scores
- → Fewest cancelations in S.22 (<1%)</p>





ኛ Finance Update – Tracey McCann









MALTA AIR



🖤 Finance Update – Tracey McCann

- ➔ Robust cost control Europe's lowest cost carrier
- → Strong BBB (pos.) rated bal. sheet (S&P & Fitch). Highlights:
 - B737 fleet 99% unencum. (incl. 100 "Gamechangers" today)
 - V. strong liquidity & cashflow
 - €850m bond repaid from cash (Mar. 23)
 - €750m bond to be repaid from cash in Aug. 23
 - Peak capex in FY24
- ✤ Cost gap widens: comp. raise expensive debt / leases
- ➔ Prudent treasury management policies
- ➔ Fuel & carbon well hedged for FY24











🖤 Europe's Lowest Costs – Gap Widens

<u>€ per pax</u>	RYA	WIZ	EZJ	LUV	LUF	IAG
Staff/efficiency	7	6	10	55	35	48
Airport & Hand.	8	11	22	9	29	39
Route Charges	5	5	5	0	5	5
Own'ship & maint.	7	14	9	17	45	36
S & M other	4	3	7	20	28	15
Total	31	39 (+26%)	53 (+71%)	101 (+226)%	142 (+358%)	143 (+360%)
<u>The gap widens:</u>						
9mth FY23 ⁽ⁱⁱ⁾	30	<mark>46</mark> (+53%)	75 (+147%)	125 (+314)%	154 (+408)%	157 (+419%)

(i) Source: Pre Covid-19 FY Results

(ii) FY23 (y-t-d) trading updates (31 Dec.).







***MALTA AIR**



🥡 Balance Sheet

€′bn	Mar. 22	Dec. 22	
Assets	11.6	11.6	B737 fleet 99% unencum.
Cash	3.6	4.1	Strong liquidity
Total	15.2	15.7	
Accruals	4.6	4.4	
Debt	5.1	5.0	Net Debt €0.96bn @ Dec. 22
S/H Funds	5.5	6.3	(€1.45bn @ Mar. 22)
Total	15.2	15.7	
low fares, great care	Lauda		

ኛ Environment Update – Thomas Fowler









MALTA AIR





- → 98 B737 "Gamechangers" @ 31 Mar.
- → NG retrofit with scim. wingl. (-1.5% fuel)
- → SAF MOU's with Neste, OMV and Shell
- ✤ Committed to SBTi
- → Carbon intensity @ 66g CO2 pax/km
- → RYA/TCD Sust. Aviation Research Centre:
 - 1st CO2 life cycle analysis completed
 - 1st pre-screening tool for SAF certification
 - Showcased work @ Ryanair Sust. Day in Dec. 22









MOL signs SAF MOU with Jan Toschka (President of Shell Aviation)



MOL reviews PHD's research at RYA/TCD Sust. Aviation Research Centre





Best in class ESG

Ratings: NO.1 SUSTAINALYTICS RATED AIRLINE In Europe BBB B DISCLOSURE INSIGHT ACTION

Member of:

Committed to:









- → CSRD Preparation Underway
 - Double Materiality
 - Gap Analysis
- → SBTi development and submission
- ✤ Continued deliv. of our Pathway to Net Zero
 - increase the number of SAF agreements
- ✤ Continued focus on ESG Ratings
 - CDP targeting "A" this year
 - Sustainalytics, MSCI, S&P & ISS


















🖤 Social Update – Darrell Hughes















MALTA AIR





- → Covid = temp. pay cuts & jobs protection. Kept crew employed.
- \rightarrow 2022 = accel. pay restoration to Apr. 23 + new L/T deals to '25/26
- → Restored pay early (Dec. 22) following H1 results
- → 95%+ covered by new CLAs
- → Well crewed in S.22 = best reliability
- ✤ S.23 fully crewed, recruiting now for S.24



- ➔ 1,500+ transfers granted & 1,000+ promoted for S.23
- → Record levels of applications, hires & promotions





*MA

ኛ Social Update (cont.)

- ✤ New Diversity Committee
- ✤ Role Models Roadshow
- → NED for WF engagement (EB replacing RB)
- → "We Are Ryanair" campaign
- → New comms tools



- ✤ European Works Council process underway
- ✤ Continue to invest in talent & training





Lauda

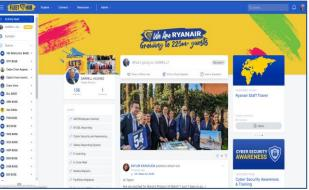
***MALTA AIR**



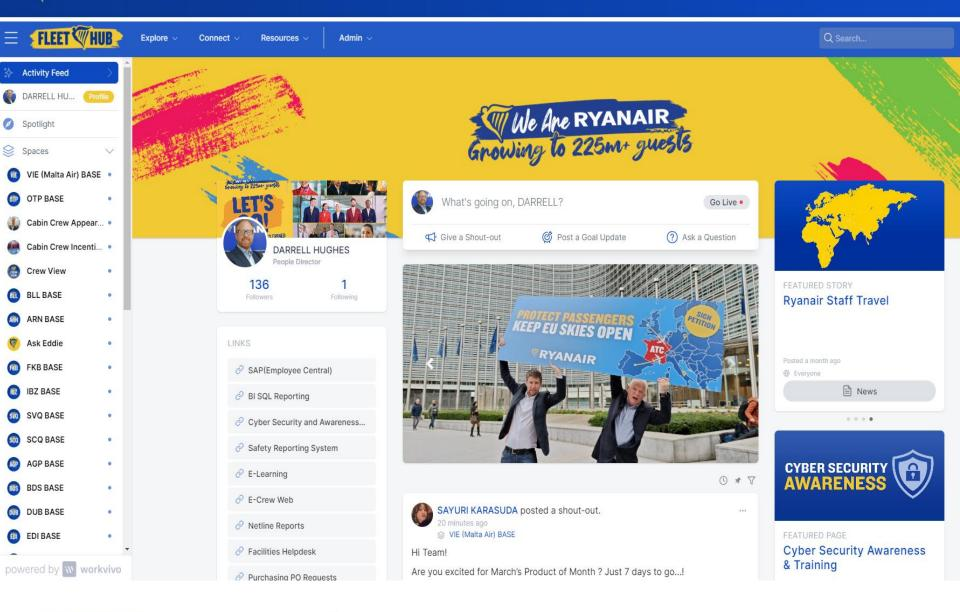








🐺 Social Update (cont.)



***MALTA AIR**

RYANAIR







🛚 Social Update (cont.)

JOSE LUIS DEL RIO VELASCO posted an update. 2 hours ago © IBZ BASE

Hi everyone!

Are you excited for March's Product of Month ? Just 8 days to go...! Scan the QR code and check your chances to be one of the lucky Crew Members going to the highland games 🕲 #highlandgames











We operated the last flight to Aqaba from Vienna, marking the end of the winter blues.

The weather was lovely, we could feel the sun pinching our cheeks. It was a great little taste of what summer is going to bring us! Thanks for the lovely day everyone!





Cabin Crew Appearance + 2 more

5 likes • 0 comments

• 5

Lauda

Delighted to take part to the HQ Tour this afternoon. Nice to see everyone working 'behind the scene'. Thank you for this tour \P



***MALTA AIR**

DARRELL HUGHES posted an update.

Great meeting today with our Base Captains in STN. We went through S23 preparations, rostering team updates, HR updates and a general briefing on company performance.

This summer we will have record high crewing levels for both pilots and cabin crew with new systems and additional resources to support our crews and mitigate ATC shortcomings as best we can.



101 likes • 6 comments

A Share

A Share

Internal Communications posted an update. an hour ago * Stepping into Spring, it's the weekly updatel Thanks to all for your hard work this week Don't forget to set your clocks forward one hour!

RYANAIR WEEKLY ROUNDUP 2471 MARCH

6 likes • 1 comment





ኛ Customer Service update – Tracy Kennedy













Customer Service update

- → Cust. panel meets validating cust. experience, next panel May 23
- → Cust. self service digital hub Ryanair.com
- ➔ D.O.T. app gate, delays & disruptions info.
- → New 2023 initiatives:
 - Airport express
 - Multi city booking
 - Improved inflight experience
 - Hidden Disabilities training rolled out to all crew
- → Strong 85% CSAT score (FY23) crew friendliness top rated (95%)
- ✤ No.1 op. resilience / reliability / OTP / choice
- ✤ More updates to come in FY24









Customer Service update (cont.)

Our Chatbot & Help Centre

RYANAIR 🖤 **CUSTOMER EXPERIENCE**



alexa THE HELP CENTRE GETS ABOUT 3.5 FARF FIN VISITS PER MON

CUSTOMERS ENGAGE WITH THE BOT FIRST **O**' **F** AI **O** OUERIES ONTAI NED

OF CUSTOMERS O ES TO SPEAK TO AN AGENT **AVERAGE WAIT TIME 5 MINS**

A INTEGRATION FOR THOSE CUSTOMERS ON THE MOVE

88% **OF CUSTOMERS N** WHO **VISIT THE** NEED 'RE DON ADDITIONAL SUPPORT

CHAT BOT SUPPORTS

INTEGRATION BETWEEN ALEXA AND MYRYANAIR ACCOUNT **BUY FLIGHTS AND PRODUCTS VIA ALEXA**

ENHANCED ON THE GO EXPERIENCE SIMPLE Q&A SUPPORT ACCESSIBLE SOLUTION TO RYANAIR HELP CENTRE FOR VISUAL IMPAIRED CUSTOMERS

WRYANAIR











$\widetilde{\mathscr{T}}$ Disruption notifications Comms & D.O.T

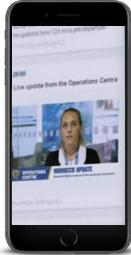




			IN A
1	on, 4 Apr 5:30	N.	Landon Standa
	O FLIC	ант о	ON TIME
•	Terminal		T1 Arrive by 14:30
à	Bag drop area		Closes 40 min pre- departure
F	Security		We advise you to pass security 1.5 hours pre departure
6 3	Gate		110 Gate closes at 16:00
	View Covid-	19 tra	vel guidelines

- More bespoke comms to cust. keeping them informed
- Gate notification, Delay Alerts, ETA's, Flight status & hourly updates.
- Multi channel approach email, Push notifications, SMS,
 WhatsApp & video updates. (Multi media approach for greater reach)
- Diversion updates, GT, HOTAC & rescue flights.
- Disruption videos weather, ATC strikes, airport closure etc.
 (Example FR ATC)















ኛ Safety update – Carol Sharkey









MALTA AIR



🖗 Safety update – Carol Sharkey

- → Safety is our No. 1 priority 38+ year safety record
- ✤ Comprehensive Safety Management System
- ✤ Policy & Goals, Risk Management, Assurance, Promotion
- → Ryanair Group Safety Strategy 2020 to 2024
 - → Key Operational Risk Areas (KORAs)
 - → Management of Change: Ukraine, S23, Growth
 - → Continuous Improvement: CEFA, Safety App



- ✤ Robust independent audit programme: internal (>1,000 pa) & external
- ✤ Safety & Security Committee reports to the Board each quarter






Laud

*MALTA A



🖤 Legal & Regulatory update - Juliusz Komorek















CUSTOMER CARE CHARTER











RYANAIR

RYANA

\rightarrow EU airline licences protected

- Since 2002 non-EU nationals not allowed to buy Ryanair Ord. Shares
- Since 2021 UK investors covered by the above prohibition
- EU shareholding increased to 41% at 31 Mar 22 and continues to grow
- Voting rights of non-EU (incl. UK) shareholders restricted until EU > 50%
- → Traffic rights preserved
 - EU-UK routes
 - Ryanair
 - Buzz ٠
 - Malta Air •
 - Lauda ٠
 - Ryanair UK •



Ryanair UK











<u> Ryanair – Plaintiff</u>

- → Irish SC (Jan. 15)
 - Binding jurisdiction clause
- → Irish HC (ongoing)
 - Terms of Use, copyright, cyber trespass
- ➔ Delaware DC (ongoing)
 - US Computer Fraud and Abuse Act

<u> Ryanair – Defendant</u>

- → Paris CoA (May 22) Lastminute (LM) cannot "free-ride"
- ➔ Milan CoA (ongoing) LM allege abuse of dominance on IT routes
- → UK HC (ongoing) OTB allege abuse of dominance on UK route







ኛ Remco update – Róisín Brennan

- ➔ MOL Group CEO contract extended to Jul. 2028
 - C'man & Rem. Chair engaged almost 60% s'holders & proxy adv.
- → 1st year of published bonus targets (incl. enviro. & cust. serv.)
 - Well received by s'holders & proxy adv. (98% 2022 AGM support)
 - Positive impact on mgmt. behaviour
- → FY24 bonus targets
 - 50% Traffic: 185m pax
 - 25% CSAT: 82.5%^{*}
 - 25% CDP: "A"
 - * Despite extensive S.23 ATC disruptions







🖤 WF engagement update – Róisín Brennan

- ➔ Engaged with multiple employee groups in FY23
 - incl: C/crew, ENG, Gops, LABS, Office (HQ) & Pilots
- → Structured panels give employees a voice

→ Great feedback & shared with Board – Qtr. Agenda item

➔ Handover to E. Brennan from 01 Apr. underway













🖗 Board & Corp. Gov. – Louise Phelan

- → Strong, independent, Board (UK Corp. Gov. Code)
- → 4 NEDs appointed in last 18 months
- → Avg. NED tenure 5 yrs
- ✤ Board gender diversity @ 39% female
- ✤ Committees refreshed from 01 Apr.
- ➔ Dir. of Sustainability updates Audit Co. & Board quarterly
- ➔ Board & snr. mgmt. succession plans in place (Nomco)













Board Committees refreshed from 01 Apr. 2023

Board Committee	Members		
Audit Committee	Dick Milliken (Chair) ⁽ⁱ⁾ Róisín Brennan Emer Daly Geoff Doherty ⁽ⁱ⁾		
Nomination Committee	Stan McCarthy (Chair) Louise Phelan Elisabeth Köstinger Anne Nolan Howard Millar		
R Remuneration Committee	Róisín Brennan (Chair) Michael Cawley Eamonn Brennan		
Executive Committee	Louise Phelan (Chair) Stan McCarthy Michael Cawley Howard Millar Michael O'Leary		
S Air Safety Committee	Mike O'Brien (co-Chair)		

(i) D. Milliken will not seek re-election at the 2023 AGM. G. Doherty takes over as Committee Chair in Sept.











RYANAIR GROUP

Questions?

EI-HGO

ERC BUIL

er Lingus

1000 - 1000 - 100 - 100 - 100 - 100 - 100 - 100 - 100 - 100 - 100 - 100 - 100 - 100 - 100 - 100 - 100 - 100 - 100 - 100 - 100 - 100 - 100 - 100 - 100 - 100 - 100 - 100 - 100 - 100 - 100 - 100 - 100 - 100 - 100 - 100 - 100 - 100 - 100 - 100 - 100 - 100 - 100 - 100 - 100 - 100 - 100 - 100 - 100 - 100 - 100 - 100 - 100 - 100 - 100 - 100 - 100 - 100 - 100 - 100 - 100 - 100 - 100 - 100 - 100 - 100 - 100 - 100 - 100 - 100 - 100 - 100 - 100 - 100 - 100 - 100 - 100 - 100 - 100 - 100 - 100 - 100 - 100 - 100 - 100 - 100 - 100 - 100 - 100 - 100 - 100 - 100 - 100 - 100 - 100 - 100 - 100 - 100 - 100 - 100 - 100 - 100 - 100 - 100 - 100 - 100 - 100 - 100 - 100 - 100 - 100 - 100 - 100 - 100 - 100 - 100 - 100 - 100 - 100 - 100 - 100 - 100 - 100 - 100 - 100 - 100 - 100 - 100 - 100 - 100 - 100 - 100 - 100 - 100 - 100 - 100 - 100 - 100 - 100 - 100 - 100 - 100 - 100 - 100 - 100 - 100 - 100 - 100 - 100 - 100 - 100 - 100 - 100 - 100 - 100 - 100 - 100 - 100 - 100 - 100 - 100 - 100 - 100 - 100 - 100 - 100 - 100 - 100 - 100 - 100 - 100 - 100 - 100 - 100 - 100 - 100 - 100 - 100 - 100 - 100 - 100 - 100 - 100 - 100 - 100 - 100 - 100 - 100 - 100 - 100 - 100 - 100 - 100 - 100 - 100 - 100 - 100 - 100 - 100 - 100 - 100 - 100 - 100 - 100 - 100 - 100 - 100 - 100 - 100 - 100 - 100 - 100 - 100 - 100 - 100 - 100 - 100 - 100 - 100 - 100 - 100 - 100 - 100 - 100 - 100 - 100 - 100 - 100 - 100 - 100 - 100 - 100 - 100 - 100 - 100 - 100 - 100 - 100 - 100 - 100 - 100 - 100 - 100 - 100 - 100 - 100 - 100 - 100 - 100 - 100 - 100 - 100 - 100 - 100 - 100 - 100 - 100 - 100 - 100 - 100 - 100 - 100 - 100 - 100 - 100 - 100 - 100 - 100 - 100 - 100 - 100 - 100 - 100 - 100 - 100 - 100 - 100 - 100 - 100 - 100 - 100 - 100 - 100 - 100 - 100 - 100 - 100 - 100 - 100 - 100 - 100 - 100 - 100 - 100 - 100 - 100 - 100 - 100 - 100 - 100 - 100 - 100 - 100 - 100 - 100 - 100 - 100 - 100 - 100 - 100 - 100 - 100 - 100 - 100 - 100 - 100 - 100 - 100 - 100 - 100 - 100 - 100 - 100 - 100 - 100 - 100 - 100 - 100 - 100 - 100 - 100 - 100 - 100 - 100 - 100 - 100 - 100 - 100 - 100 - 100 - 100

Indexe



Certain of the information included in this presentation is forward looking and is subject to known and unknown risks and uncertainties that could cause actual results and developments to differ materially from those expressed in or implied by such forward-looking statements. By their nature, forward-looking statements involve risk and uncertainty because they relate to events and depend upon future circumstances that may or may not occur. In addition, forward looking statements require management to make estimates and judgements about future events that are inherently uncertain. Although these estimates and judgements are based on management's best information available at the time, actual results may differ significantly from these estimates. A number of factors could cause actual results and developments to differ materially from those expressed or implied by the forward-looking statements including those identified in this presentation and other factors discussed in our Annual Report or Form 20-F filed with the SEC. It is not reasonably possible to itemise all of the many factors and specific events that could affect the outlook and results of an airline operating in the European economy and North Africa. Among the factors that are subject to change and could significantly impact Ryanair's expected results are the airline pricing environment, fuel costs, "Brexit", a global pandemic, competition from new and existing carriers, market prices for replacement aircraft, costs associated with environmental, safety and security measures, actions of the Irish, U.K., European Union ("EU") and other governments and their respective regulatory agencies, fluctuations in currency exchange rates and interest rates, airport access and charges, labour relations, the economic environment of the airline industry, the general economic environment in Ireland, the UK and Continental Europe, the general willingness of passengers to travel and other economics, social and political factors and flight interruptions caused by volcanic ash emissions or other atmospheric disruptions. These and other factors could adversely affect the outcome and financial effects of events or developments referred to in this presentation on the Ryanair Group. Forward looking statements contained in this presentation based on trends or activities should not be taken as a representation that such trends or activities will continue in the future.

Except as may be required by the Central Bank of Ireland, Euronext Dublin, the NASDAQ Stock Market, the U.S. Securities and Exchange Commission or by any other rules of any applicable regulatory body or by applicable law, the Company disclaims any obligation or undertaking to release publicly any updates or revisions to any forward statements contained herein to reflect any changes in the Company's expectations with regard to any change in events, conditions or circumstances on which any such statement is based.

This presentation contains certain forward-looking statements as defined under US legislation. By their nature, such statements involve uncertainty; as a consequence, actual results and developments may differ from those expressed in or implied by such statements depending on a variety of factors including the specific factors identified in this presentation and other factors discussed in our Annual Report or Form 20-F filed with the SEC.

You should not place undue reliance on any forward-looking statements. The forward-looking statements in this presentation speak only as of the date of this presentation.









